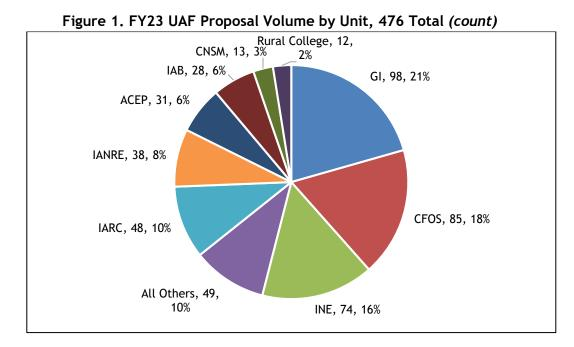
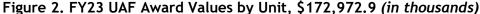
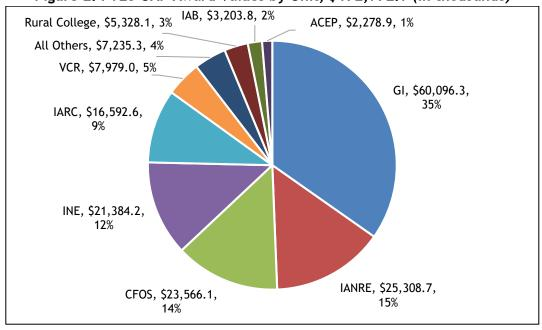
UAF FY23 PROPOSALS AND AWARDS

Award values in this report are a snapshot as of October 29, 2023.

- UAF currently has a total of 476 approved proposals from FY23, a 17 percent decrease at the time of this report. Note that the submitted number reflects data in Banner which relies on manual updates, and may increase once all data is updated.
- Currently, FY23 total award values (measured in dollars) are 3 percent higher than FY22 levels, while total award count is 27 percent lower than FY22 levels.
- In FY23, the Geophysical Institute accounted for 21 percent of proposal submissions, CFOS accounted 18 percent, INE 16 percent, IARC 10 percent and IANRE eight percent.
- The Geophysical Institute accounted for 35 percent of awarded funds, IANRE accounted for 15 percent, CFOS accounted for 14 percent, INE accounted for 12 percent, and IARC accounted was 10 percent.







UAF FY23 Proposal and Award Summary

8 8 \$1,211.7 \$151.5	8 8	9	3	6
8 \$1,211.7	8			
\$1,211.7		9	,	
	¢4 207 0		3	6
\$151.5	\$1,396.0	\$2,120.8	\$85.7	\$922.0
	\$174.5	\$235.6	\$28.6	\$153.7
26	27	37	30	31
19	11	23	17	7
23,238.9	\$1,886.0	\$17,112.7	\$18,969.9	\$2,278.9
\$893.8			\$632.3	\$73.5
	<u> </u>	·		
4	3	5	4	3
3	2	2	2	3
\$250.9	\$218.1	\$269.1	\$4,136.5	\$574.9
				\$191.6
	·	·	. ,	
78	75	60	62	74
33	36	40	28	40
12,854.5	\$11,641.3	\$13,729.9	\$5,841.8	\$21,384.2
				\$289.0
			,	
2	5	2	4	2
2	4	2	3	2
	\$1,635.9	\$87.0	\$38.0	\$832.0
		·	•	\$416.0
<u> </u>	, , , ,	,	,	,
34	25	23	15	13
	9			7
\$2,134,9	\$1,250.6	\$5.245.9	\$1,288.9	\$1,386.5
				\$106.7
	,,,,,,,		,	,
5	2	5	3	
\$46.6	\$3.5	\$458.6	\$249.2	
		·		
· ·	<u> </u>	<u> </u>	·	
127	103	124	114	85
67		73	58	38
13,434.5		\$18,544.0	\$28,949.1	\$23,566.1
				\$277.3
,	,		,	
6	9	11	8	2
	4			1
				\$25.0
				\$12.5
,	Ţ- 5. 5	Ţ- - 1,	7=3.0	Ţ.2.3
	1	2	3	2
	1			2
				\$90.7
				\$45.4
	23,238.9 \$893.8 4 3 \$250.9 \$62.7 78 33 512,854.5 \$164.8 2 2 \$8.3 \$4.1 34 11 \$2,134.9 \$62.8 5 2 \$46.6 \$9.3	\$23,238.9 \$1,886.0 \$893.8 \$69.9 4	\$1,886.0 \$17,112.7 \$893.8 \$69.9 \$462.5 \$462.5 \$17,112.7 \$893.8 \$69.9 \$462.5 \$17,112.7 \$893.8 \$69.9 \$462.5 \$17,112.7 \$893.8 \$1.8 \$1.8 \$1.8 \$1.8 \$1.8 \$1.8 \$1.8 \$1	\$893.8 \$69.9 \$462.5 \$632.3 4 3 5 4 3 2 2 2 \$250.9 \$218.1 \$269.1 \$4,136.5 \$62.7 \$72.7 \$53.8 \$1,034.1 78 75 60 62 33 36 40 28 312,854.5 \$11,641.3 \$13,729.9 \$5,841.8 \$164.8 \$155.2 \$232.7 \$94.2 2 5 2 4 2 3 \$8.3 \$1,635.9 \$87.0 \$38.0 \$4.1 \$327.2 \$43.5 \$9.5 34 25 23 15 11 9 10 10 \$2,134.9 \$1,250.6 \$5,245.9 \$1,288.9 \$62.8 \$50.0 \$228.1 \$85.9 5 2 5 3 2 2 1 2 3 \$46.6 \$3.5 \$458.6 \$249.2 \$9.3 \$1.8 \$91.7 \$83.1 127 103 124 114 67 57 73 58 \$13,434.5 \$16,738.3 \$18,544.0 \$28,949.1 \$105.8 \$105.8 \$162.5 \$149.6 \$253.9 6 9 11 8 3 \$609.0 \$214.1 \$909.8 \$212.7 \$101.5 \$23.8 \$82.7 \$26.6

UAF FY23 Proposal and Award Summary

Units	FY19	FY20	FY21	FY22	FY23
UAF Developmental Programs and Projects					
Proposal Count				1	
Award Count				1	
Award Values (\$ thousands)				\$94.7	
Avg Award Amount (\$ thousands)				\$94.7	
UAF Facilities Services					
Proposal Count				1	
Award Count				1	
Award Values (\$ thousands)				\$9,174.3	
Avg Award Amount (\$ thousands)				\$9,174.3	
UAF Geophysical Institute					
Proposal Count	176	169	157	121	98
Award Count	99	93	98	67	49
Award Values (\$ thousands)	\$93,334.6	\$97,405.3	\$61,101.7	\$29,014.4	\$60,096.3
Avg Award Amount (\$ thousands)	\$530.3	\$576.4	\$389.2	\$239.8	\$613.2
UAF Health Safety Fire and Risk Management					
Proposal Count		3			
Award Count		2			
Award Values (\$ thousands)		\$14,937.1			
Avg Award Amount (\$ thousands)		\$4,979.0			
UAF Institute of Arctic Biology					
Proposal Count	47	65	80	51	28
Award Count	25	35	51	34	19
Award Values (\$ thousands)	\$7,323.2	\$11,447.5	\$8,658.7	\$40,899.2	\$3,203.8
Avg Award Amount (\$ thousands)	\$155.8	\$176.1	\$108.2	\$802.0	\$114.4
UAF Institute of Agriculture, Natural Resources and Exte	nsion				
Proposal Count	50	46	55	38	38
Award Count	36	35	43	34	29
Award Values (\$ thousands)	\$6,787.7	\$5,954.6	\$11,576.8	\$6,085.4	\$25,308.7
Avg Award Amount (\$ thousands)	\$135.8	\$129.5	\$210.5	\$160.1	\$666.0
UAF Intercollegiate Athletics					
Proposal Count	2	3		2	
Award Count	2	3		2	
Award Values (\$ thousands)	\$26.7	\$17.8		\$8.0	
Avg Award Amount (\$ thousands)	\$13.4	\$5.9		\$4.0	
UAF Interior Alaska Campus					
Proposal Count	5	4	8	2	2
Award Count	5	3	6	1	0
Award Values (\$ thousands)	\$1,871.5	\$2,856.6	\$3,404.0	\$154.0	\$0.0
Avg Award Amount (\$ thousands)	\$374.3	\$714.2	\$425.5	\$77.0	\$0.0
UAF International Arctic Research Center					
Proposal Count	64	56	69	59	48
Award Count	29	31	56	34	17
Award Values (\$ thousands)	\$8,105.8	\$18,856.1	\$20,759.5	\$5,558.5	\$16,592.6
Avg Award Amount (\$ thousands)	\$126.7	\$336.7	\$300.9	\$94.2	\$345.7
UAF Kuskokwim Campus					
Proposal Count	5	2	5	8	5
Award Count	4	2	5	8	. 4
Award Values (\$ thousands)	\$229.0	\$328.3	\$2,829.9	\$2,535.0	\$1,095.4
Avg Award Amount (\$ thousands)	\$45.8	\$164.1	\$566.0	\$316.9	\$219.1

UAF FY23 Proposal and Award Summary

Units	FY19	FY20	FY21	FY22	FY23
UAF Northwest Campus					
Proposal Count			2	1	3
Award Count			2	0	1
Award Values (\$ thousands)			\$2,906.8	\$0.0	\$125.0
Avg Award Amount (\$ thousands)			\$1,453.4	\$0.0	\$41.7
UAF Office Information Technology					
Proposal Count	1	1	3	1	
Award Count	1	1	3	1	
Award Values (\$ thousands)	\$227.5	\$121.2	\$1,008.9	\$146.0	
Avg Award Amount (\$ thousands)	\$227.5	\$121.2	\$336.3	\$146.0	
UAF Office of the Provost					
Proposal Count	4	2	2	2	1
Award Count	2	2	1	2	1
Award Values (\$ thousands)	\$816.3	\$2,684.2	\$10.0	\$4,495.0	\$527.0
Avg Award Amount (\$ thousands)	\$204.1	\$1,342.1	\$5.0	\$2,247.5	\$527.0
UAF Rasmuson Library	·				
Proposal Count	2	2	6	5	2
Award Count	2	2	3	3	0
Award Values (\$ thousands)	\$24.1	\$54.5	\$47.2	\$58.2	\$0.0
Avg Award Amount (\$ thousands)	\$12.1	\$27.3	\$7.9	\$11.6	\$0.0
UAF Rural College			• • • • • • • • • • • • • • • • • • • •	,	,
Proposal Count	6	3	4	14	12
Award Count	6	2	3	10	8
Award Values (\$ thousands)	\$2,897.4	\$1,679.5	\$1,269.9	\$5,718.6	\$5,328.1
Avg Award Amount (\$ thousands)	\$482.9	\$559.8	\$317.5	\$408.5	\$444.0
UAF School of Education	,	400.110	701110	7.55.5	*******
Proposal Count	7	4	6	2	2
Award Count	4	3	5	0	1
Award Values (\$ thousands)	\$1,727.7	\$8,270.6	\$3,681.1	\$0.0	\$590.0
Avg Award Amount (\$ thousands)	\$246.8	\$2,067.7	\$613.5	\$0.0	\$295.0
UAF Student Success Services	<u> </u>	. ,	·	<u> </u>	·
Proposal Count			1		
Award Count			1		
Award Values (\$ thousands)			\$613.5		
Avg Award Amount (\$ thousands)			\$613.5		
UAF VC Research			<u> </u>		
Proposal Count	3	12	2	6	10
Award Count	3	10	0	2	6
Award Values (\$ thousands)	\$680.0	\$23,400.0	\$0.0	\$2,650.0	\$7,979.0
Avg Award Amount (\$ thousands)	\$226.7	\$1,950.0	\$0.0	\$441.7	\$797.9
UAF Wood Center Student Union		. ,			
Proposal Count				2	
Award Count				1	
Award Values (\$ thousands)				\$10.0	
Avg Award Amount (\$ thousands)				\$5.0	
University of Alaska Museum of the North				,	
Proposal Count	6	21	20	13	9
Award Count	6	14	13	10	7
Award Values (\$ thousands)	\$563.6	\$1,413.9	\$2,349.2	\$1,054.8	\$1,066.8
Avg Award Amount (\$ thousands)	\$93.9	\$67.3	\$117.5	\$81.1	\$118.5
Total Proposal Count	668	651	698	575	476
Total Award Count	372	371	460	340	248
Total Award Values (thousands)	\$178,404.1	\$224,470.9	\$178,761.4	\$167,600.7	\$172,972.9
Total Avg Award Amount (thousands)	\$4,432.2	\$14,314.7	\$7,078.3	\$16,610.3	\$5,748.1
	¥ 1, 152, Z	7.1,017.7	+1,070.5	7.5,570,5	70,710,1