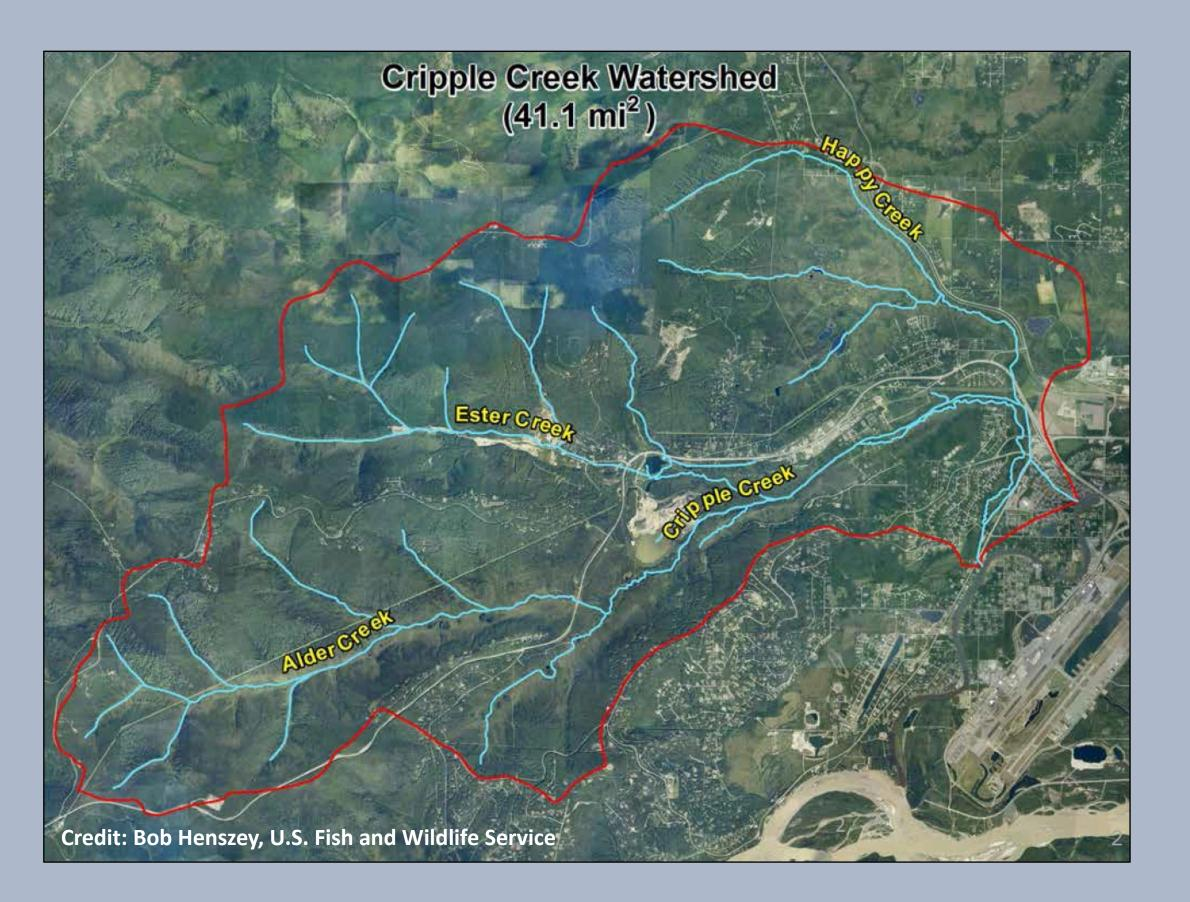
Under the Ice: Winter Conditions of Happy Creek Following Restoration

Grace Veenstra¹, Emily Peterson², Paige Kehoe², Sarah Ellen Johnston², Christina Buffington³ ¹ University of Alaska Fairbanks, ² University of Alaska Fairbanks Dept. of Chemistry and Biochemistry, ³ International Arctic Research Center

Restoration for Salmon

Located in Fairbanks, Alaska, Cripple Creek is a tributary of the Ch'eno' (Chena River) near the confluence of the *Ch'eno'* and the *Tth'itu'* (Tanana River). Cripple Creek is undergoing restoration to create better habitat for juvenile *nulaghi* (chum salmon, *Oncorhynchus keta*) and *gath* (chinook salmon, Oncorhynchus tshawytscha).

In the 1930s, hydraulic mining cut off juvenile salmon from this vital habitat. Over the past decade, the Interior Alaska Land Trust and US Fish and Wildlife Service have been working with dozens of partners to give juvenile salmon to access this habitat once more. In summer 2023, flow was restored to the historic channel of Cripple Creek.



In December 2023, researchers measuring the ice where Happy Creek intersects the Cripple Creek restoration site (Fig. 1) reported a sulfurous smell coming from the water and saw discoloration of the ice (Fig. 6). This promoted my preliminary look into the water conditions below the ice.

Microbial processes can create sulfurous gases. Hydrogen sulfide (H_2S) , dimethyl sulfide (DMS), and methanethiol (MeSH) are some of the most common. H₂S and MeSH are released through decay of organic matter, and DMS typically originates from phytoplankton. Dissolved organic carbon (DOC) informs the makeup and source of the carbon present in the water.

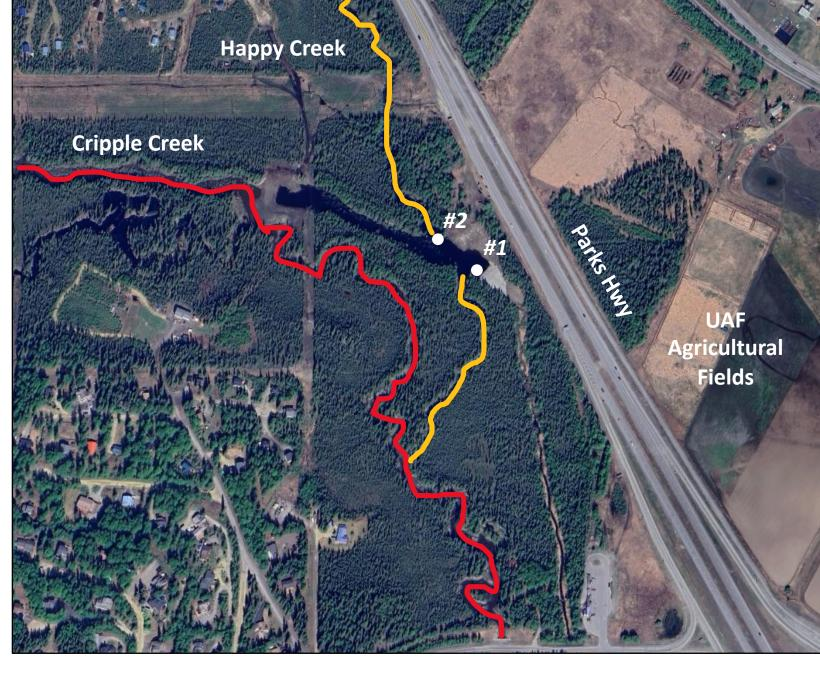
Methods

Samples and data were collected in February 2024 from two sites where Happy Creek intersects the restoration. Site #1 is where the smell was first detected, in the pond seen in Fig. 2, and site #2 is at Happy Creek.

Water quality information was collected with a YSI ProDSS Sonde. Three surface water samples were collected at each site and promptly analyzed.

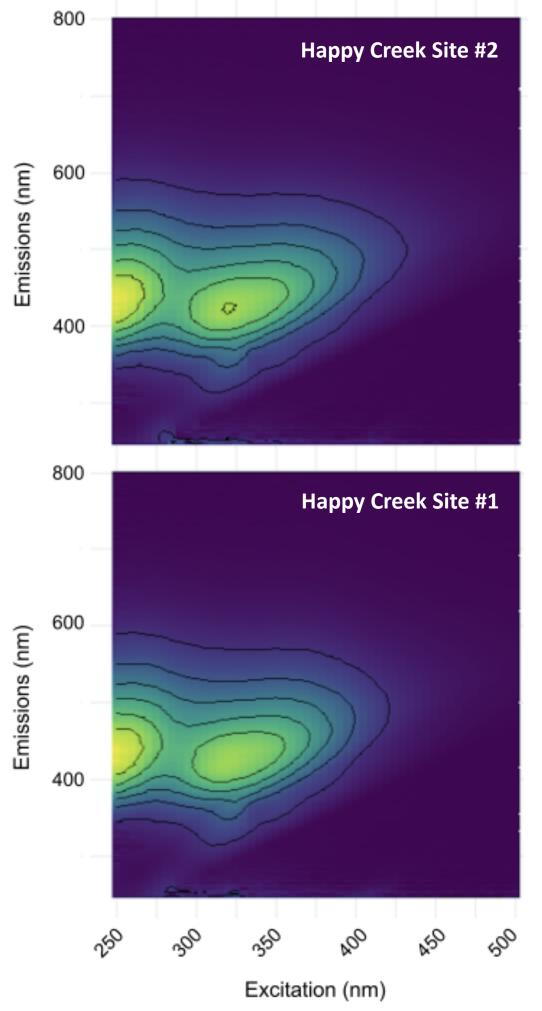
Each of the samples was initially filtered through a 1.2 µm glass microfiber filter washed with excess of the water sample. Bulk dissolved organic carbon was measured on a Shimazu TOC-L. Absorbance and fluorescence were measured on a Horiba Duetta.

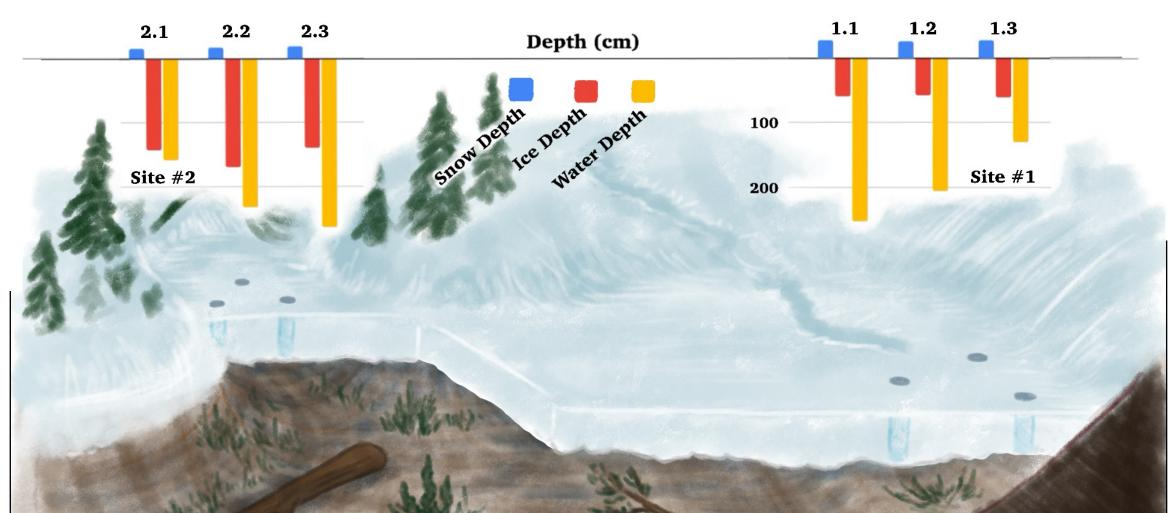
Under the Ice...





: A map of the Cripple Creek restoration site. (#1 and #2) showing where Happy Creek (in yellow) intersects the Cripple Creek restoration site, which restored Cripple Creek to its historic channel (in red). (Above) Figure 2: Photographs from summer 2023 and winter 2024 overlooking Happy Creek site #1. Due to the restoration, this site was submerged beneath several feet of water, resulting in lots of plant matter beneath the surface.





		Temp (°C)	D0%	DO (mg/L)	рН	ORP (mV)	DOC (mg/L)	Total N (mg/L)
Site #1	Surface	0	9.6	1.4	7.27	-17.2	126.6	2.657
	Depth	0	-	-	-	-	N/A	N/A
Site #2	Surface	0	6.8	0.99	7.12	-50.7	49.27	2.375
	Depth	0	1.73	0.25	7.01	-96.7	N/A	N/A

(Left) Figure 3: The EEM (Excitation Emissions) graph for the two sites, which depicts the fluorescence peaks of the water samples, used to determine the source of dissolved organic matter. (Above, Top) Figure 4: An illustration depicting the Happy Creek intersection with the Cripple Creek restoration site, along with a graph of the snow, water and ice depth at the two sites. Credit: Grace Veenstra. (Above, Bottom) Figure 5: Table with averaged water quality data for both sites and the concentration of DOC. Measurements at depth were collected at site #2, but not site #1

A Sulfurous Stink...

Following this, it is noteworthy that:

- 1. All three compounds have a "sulfuric" smell, with H₂S and MeSH being notably putrid.
- 2. H₂S is highly toxic to marine life. At concentrations detectable by humans, it is already at lethal levels to fish. MeSH is toxic to humans but it and DMS are not recorded as having the same extreme toxicity as H_2S to fish. However, they can still be hazardous.

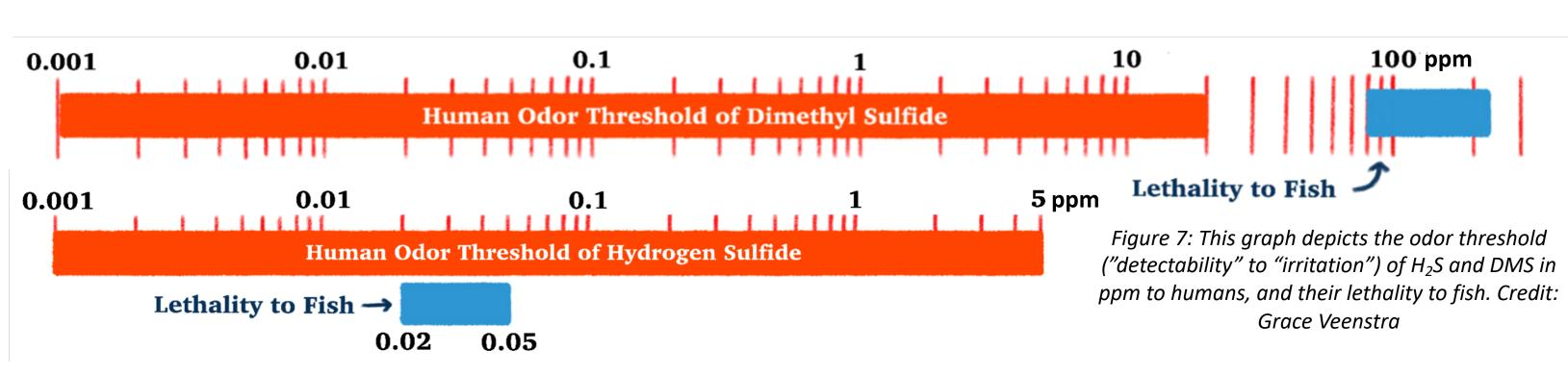




Figure 6: A picture of what Nate and Christi Buffington encountered in December 2023 after drilling through the ice at Happy Creek.



All four individuals who collected data smelled a noxious sulfuric odor after drilling through the ice at both sites.

From our EEM data, we can conclude that the dissolved organic carbon (DOC) present is primarily sourced from terrestrial plants or soil organic matter. Furthermore, there is over twice as much DOC at site #1 than in site #2. This could be due to (a) more water flow beneath the ice at site #2 or (b) more plant carbon by volume at site #1.

Even close to the surface, conditions beneath the ice were hypoxic, with low levels of dissolved oxygen (DO). The pH is slightly more acidic, but still within typical bounds for freshwater. Based on our oxidation-reduction potential (ORP) values, it's probable that sulfide formation could be occurring (H_2S formation occurs from -50 to -250 mV).

Between the hypoxia and sulfur concentrations, the winter conditions beneath the ice are not conducive to fish survival. While winter hypoxia is not uncommon, the potentially lethal sulfur concentrations pose a serious threat. However, for migrating fish such as salmon, they may respond by moving to a different part of the stream with better conditions.

Going forward, I would like to take more water samples and run a nuclear magnetic resonance (NMR) spectroscopy to determine what sulfurous compounds are present in the water. It is recommended that water data and samples are taken with greater consistency over a longer interval to determine how the water condition is changing and these impacts to fish.

This research was done on the ancestral lands of the Lower Tanana Dené and Lower Tanana Dené place names are used in this poster. It was funded by a scholarship from BLaST. Thank you to Dr. Sarah Ellen Johnston's lab for providing their analytical tools and expertise, Dr. Jeff Muehlbauer for the use and calibration of the YSI Sonde, and Fresh Eyes on Ice for ice and snow depth protocols (Principle Investigators: Dr. Chris Arp & Dr. Katie Spellman.)

BLaST is supported by the NIH Common Fund, through the Office of Strategic Coordination, Office of the NIH Director with the linked awards: TL4GM118992, RL5GM118990, UL1GM11899 The content is solely the responsibility of the authors and does not necessarily represent the official views of the National Institutes of Health

Lomans, B., Op den Camp, H., Pol, A., & Vogels, G. (1999). Anaerobic versus Aerobic Degradation of Dimethyl Sulfide and Methanethiol in Anoxic Freshwater Sediments. Applied and Environmental Microbiology, 65(2), 438-443. doi: 10.1128/aem.65.2.438-443.1999 Deshpande, B., Maps, F., Matveev, A., & Vincent, W. (2017). Oxygen depletion in subarctic peatland thaw lakes. Arctic Science, 3(2), 406-428. doi: 10.1139/as-2016-0048 Ruth, Jon. (1986) Odor Thresholds and Irritation Levels of Several Chemical Substances: A Review. American Industrial Hygiene Association Journal, 47(3), 142–151. doi: 10.1080/15298668691389595 Kari, J., Holton, G., Parks, B., & Charlie, R. (2012). Lower Tanana Athabascan Place Names. Alaska Native Language Cente



What does it mean?

Plants, Bacteria and Sulfur

Based on our results, the sulfurous gas smelled at both sites may have originated from anaerobic bacteria decomposing the terrestrial plant matter that was submerged during the restoration. We do not know what specific sulfur compound is present, but if it is hydrogen sulfide, it has the potential to be devastating to the marine population.

What does this mean for fish?

Acknowledgements

References

Smith, L., Oseid, D., Adelman, I. & Broderius, S. (1976) Effect of Hydrogen Sulfide on Fish and vertebrates Part I - Acute and Chronic Toxicity Studies (Publication No. EPA-600/3-76-062a). U.S. Environmental Protection Agency Sigma-Aldrich Inc. (2023). Dimethyl Sulfide (SDS No. W274623). YSI Environmental Inc. (n.d.) Oxidation Reduction Potential (ORP) or Redox Measurement in

Fellman, J., Hood, E., & Spencer, R. (2010). Fluorescence spectroscopy opens new windows into dissolved organic matter dynamics in freshwater ecosystems: A review. *Limnology and* Oceanography, 55(6), 2452–2462. doi: 10.4319/lo.2010.55.6.2452





UAF is an affirmative action/equal portunity employer and educational stitution and provider and prohibits illegal discrimination against any www.alaska.edu/nondiscrimination